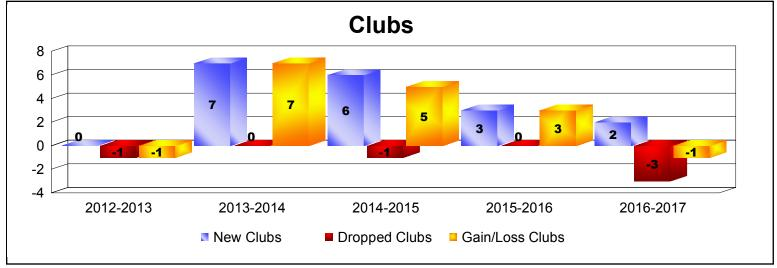
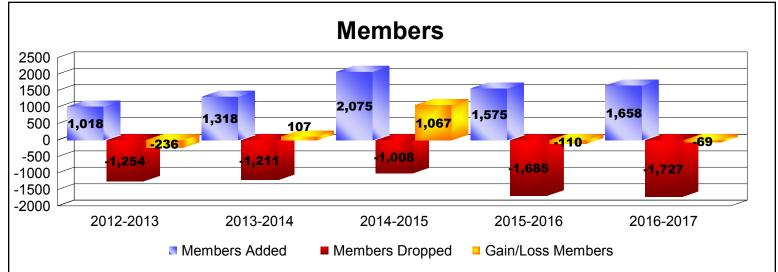
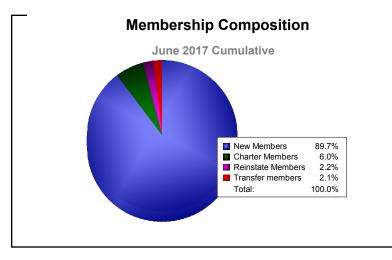
District 355 A

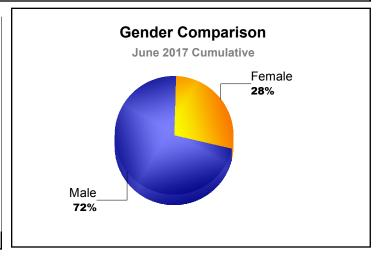
As of June 2017 Cumulative

Year	New Clubs	Dropped Clubs	Gain/ Loss Clubs	New Members	Charter Members	Reinstate Members	Transfer Members	Total Member Added	Total Members Dropped	Gain/ Loss Members
2012-2013	0	-1	-1	964	3	35	16	1018	-1254	-236
2013-2014	7	0	7	986	276	40	16	1318	-1211	107
2014-2015	6	-1	5	1772	238	37	28	2075	-1008	1067
2015-2016	3	0	3	1373	135	46	21	1575	-1685	-110
2016-2017	2	-3	-1	1488	99	37	34	1658	-1727	-69
Average	4	-1	3	1317	150	39	23	1529	-1377	152









MBR0065 Page 1 of 1 7/21/2017 12:50:42PM